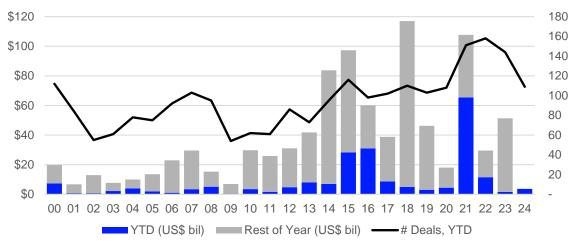
DEALS INTELLIGENCE

Ireland Mergers & Acquisitions Review First Quarter 2024



Ireland: Mergers & Acquisitions

ANY IRISH INVOLVEMENT ANNOUNCED M&A VOLUMES, ANNUAL



ANY IRISH INVOLVEMENT ANNOUNCED M&A VOLUMES, QUARTERLY



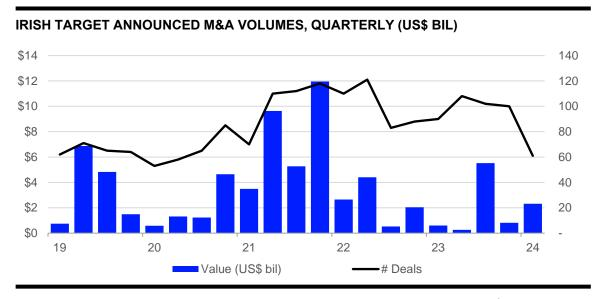
ANNOUNCED ANY IRISH INVOLVEMENT M&A FINANCIAL ADVISORS, YTD

Financial Advisor	Rank	Rank	Mkt. Share	Value	Value	#
FIIIdiicidi Auvisui	Q1 2024	Q1 2023	(%)	(US\$ Mil)	YoY Chg. (%)	Deals
Nomura	1	0	52.0	\$ 1,903.9	-	2
PricewaterhouseCoopers	2	0	29.9	\$ 1,096.3	-	3
Barclays	3	0	29.7	\$ 1,089.6	-	3
Santander Corp & Invest Bkg	4	0	28.8	\$ 1,053.9	-	1
Deutsche Bank	5*	0	23.2	\$ 850.0	-	1
Eastdil Secured LLC	5*	0	23.2	\$ 850.0	-	1
Morgan Stanley	5*	0	23.2	\$ 850.0	-	2
Strand Hanson Ltd	8	0	1.0	\$ 37.0	-	1
Rothschild & Co	9*	11*	0.9	\$ 31.6	-	2
Samsung Securities	9*	0	0.9	\$ 31.6	-	1
Industry Total			100.0	\$ 3,664.6	128%	109

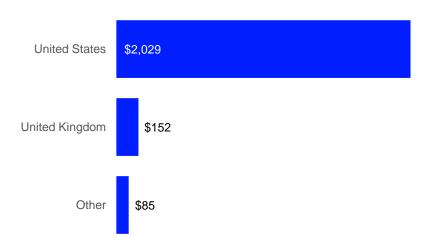
KEY HIGHLIGHTS

- Announced M&A with any Irish involvement reached US\$3.7 billion during the first three months of 2024, more than double the value recorded during the same period in 2023 but lower than the first quarter totals recorded during each of the previous three years. The number of Irish deals declined 24% year-on-year to the lowest first quarter total since 2020.
- Deals involving an Irish target totalled US\$2.3 billion during the first quarter of 2024, more than triple than value recorded during the same period in 2023 as the value of domestic deals more than doubled, and inbound deals increased 291%.
- Irish outbound M&A totalled US\$96.4 million during the first quarter of 2024, down 31% from Q1 2023 levels and with a 15% decline in the number of deals.
- Macquarie AirFinance Ltd agreed to buy 23 aircraft from Kuwait's ALAFCO for US\$1.1 billion in February. It is the largest deal with Irish involvement so far during 2024.
- Nomura took the top spot in the financial advisor ranking for M&A with any Irish involvement during the first quarter of 2024.

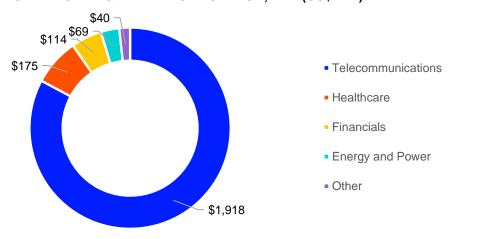
Ireland: Mergers & Acquisitions



IRISH INBOUND M&A BY ACQUIROR ULTIMATE PARENT NATION, YTD (US\$ MIL)



IRISH TARGET M&A BY TARGET SECTOR, YTD (US\$ MIL)



IRISH OUTBOUND M&A BY TARGET NATION, YTD (US\$ MIL)



Ireland: Mergers & Acquisitions

YTD TOP DEALS WITH ANY IRISH INVOLVEMENT

Value (US\$ mil)	Target Name	Target Nation	Target Macro Sector	Target Mid Sector	Acquiror	Deal Status	Rank Date
\$1,115.0	ALAFCO-Aircraft Portfolio(23	Kuwait	Industrials	Transportation & Infrastructure	Macquarie AirFinance Ltd	Pending	2/19/2024
\$1,053.9	Cellnex Telecom SA-Ireland Bus	Ireland	Telecommunications	Telecommunications Services	Phoenix Tower International	Pending	3/5/2024
\$850.0	Echelon Data Centres Ltd	Ireland	Telecommunications	Telecommunications Services	Investor Group	Completed	2/15/2024
\$125.0	Mainstay Med Intl Plc	Ireland	Healthcare	Healthcare Equipment & Supplies	Investor Group	Completed	2/26/2024
\$120.3	Progressive Produce Corp	United States	Consumer Staples	Agriculture & Livestock	PTF Holdings LLC	Pending	2/27/2024
\$78.7	Shorecal Ltd	Ireland	Financials	Other Financials	Dominos Pizza Group PLC	Pending	3/12/2024
\$67.7	The Renewables-Pallas Windfarm	Ireland	Energy and Power	Power	Undisclosed Acquiror	Pending	3/12/2024
\$50.0	Amarin Corp PLC	Ireland	Healthcare	Pharmaceuticals	Amarin Corp PLC	Pending	1/10/2024
\$37.0	eEnergy-Energy Management	United Kingdom	Energy and Power	Power	Flogas Britain Ltd	Pending	1/22/2024
\$35.6	Sentenial Ltd	Ireland	Financials	Other Financials	GoCardless Ltd	Pending	3/15/2024

LSEG Workspace

Where you power your deals from win to close

LSEG Workspace sharpens your edge through insights, speed and intuitive navigation

REQUEST PRODUCT DETAILS



Ireland Mergers & Acquisitions Review: Contacts & Criteria

CONTACT US

AMERICAS:

Matthew Toole

+1 646 223 7212

matthew.toole@lseg.com

EMEA:

Lucille Jones +44 207 542 4372

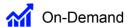
lucille.jones@lseg.com

ASIA PACIFIC:

Elaine Tan +632 459 1567

elaine.tan@lseg.com





ABOUT LSEG DATA & ANALYTICS

LSEG Data & Analytics is one of the world's largest providers of financial markets data and infrastructure. With over 40,000 customers and 400,000 end users across approximately 190 markets, we are an essential partner to the global financial community and redefining the future of data in financial services. We enable customers to draw crucial insights through data, feeds, analytics, AI and workflow solutions.

For more information, go to https://www.lseg.com/en/data-analytics.

ABOUT DEALS INTELLIGENCE

Deals Intelligence, a part of LSEG's Data & Analytics division, brings up to the minute market intelligence to the deal making community and the financial media through a variety of research reports including Daily Deals Insight, weekly Investment Banking Scorecard, monthly Deals Snapshots and our industry-leading quarterly reviews highlighting trends in M&A and Capital Markets. For more insights, go to https://www.lseg.com/en/data-analytics/products/deals-intelligence

While LSEG Data & Analytics has used reasonable endeavours to ensure that the information provided in this document is accurate and up to date as at the time of issue, neither LSEG Data & Analytics nor its third-party content providers shall be liable for any errors, inaccuracies or delays in the information, nor for any actions taken in reliance thereon, nor does it endorse any views or opinions of any third party content provider. LSEG Data & Analytics disclaims all warranties, express or implied, as to the accuracy or completeness of any of the content provided, or as to the fitness of the content for any purpose to the extent permitted by law. The content herein is not appropriate for the purposes of making a decision to carry out a transaction or trade and does not provide any form of advice (investment, tax, legal) amounting to investment advice, nor make any recommendations or solicitations regarding particular financial instruments, investments or products, including the buying or selling of securities. LSEG Data & Analytics has not undertaken any liability or obligation relating to the purchase or sale of securities for or by any person in connection with this document.

League tables are based on LSEG Data & Analytics standard league table criteria.

© 2023 LSEG Data & Analytics. All rights reserved.

