DEALS INTELLIGENCE

Ireland Mergers & Acquisitions Review First Half 2023

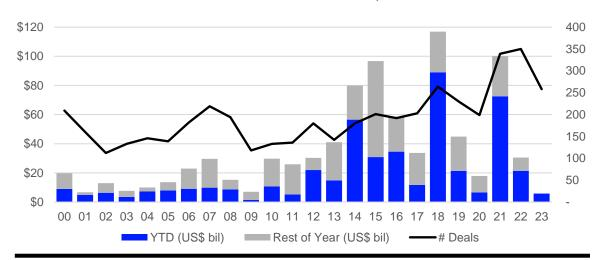


This report contains interactive elements. Click on the charts to recreate in SDC Platinum in Refinitiv Workspace.



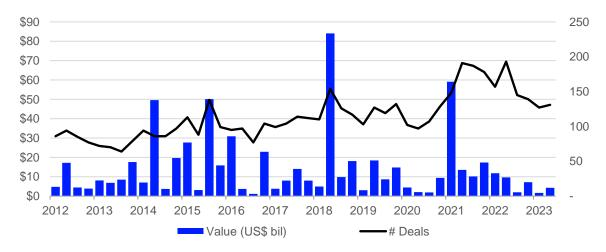
An LSEG Business

Ireland: Mergers & Acquisitions



ANY IRISH INVOLVEMENT ANNOUNCED M&A VOLUMES, YTD PERIODS

ANY IRISH INVOLVEMENT ANNOUNCED M&A VOLUMES, QUARTERLY



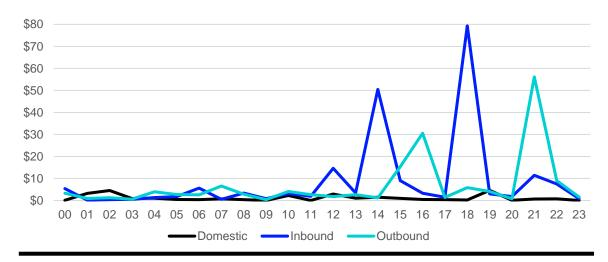
ANNOUNCED ANY IRISH INVOLVEMENT M&A FINANCIAL ADVISORS, YTD

	Rank	Rank	Mkt. Share	Value	Value	#
Financial Advisor	Q2 2023	Q2 2022	(%)	(US\$ Mil)	YoY Chg. (%)	Deals
JP Morgan	1	3	60.3	\$ 3,534.7	-28%	6
Goldman Sachs & Co	2	1	26.8	\$ 1,571.1	-84%	3
BNP Paribas SA	3	38*	9.2	\$ 536.7	-	1
Lazard	4	19	5.5	\$ 322.0	-13%	2
UBS	5*	8*	3.0	\$ 174.1	-88%	1
Macquarie Group	5*	38*	3.0	\$ 174.1	-	2
PricewaterhouseCoopers	7	23	0.5	\$ 30.0	-86%	5
Oaklins	8	38*	0.5	\$ 27.2	-	2
Rothschild & Co	9*	22	0.3	\$ 16.1	-92%	2
Alvarez & Marsal	9*	-	0.3	\$ 16.1	-	1
Cenkos Securities PLC	9*	-	0.3	\$ 16.1	-	1
Industry Total			100.0	\$ 5,858.3	-73%	258

KEY HIGHLIGHTS

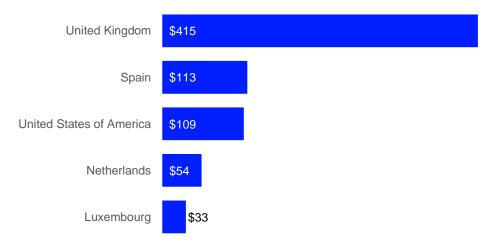
- M&A with any Irish involvement reached US\$5.9 billion during the first half of 2023, a 73% decline compared to 2022 and the lowest first-half total since 2011. The number of Irish deals declined 26% compared to a year ago but marked the fourth highest first-half deal count of all time.
- Deals involving an Irish target totalled US\$849.2 million during the first six months of 2023, down 90% from 2022 levels and a fourteen-year low. The number of deals declined 31% from last year. Inbound deals involving a non-Irish acquiror declined 89% to US\$804.4 million, while domestic deals declined 94% to US\$44.9 million.
- Irish outbound M&A totalled US\$1.6 billion during the first half of 2023, an 82% decline compared to 2022 levels and a three-year low.
- Bausch + Lomb Ireland Ltd agreed to acquire dry eye pharmaceutical assets of Novartis AG for US\$2.5 billion in June, the largest deal with Irish involvement so far during 2023.
- JP Morgan took the top spot in the financial advisor ranking for M&A with any Irish involvement during the first six months of 2023.

Ireland: Mergers & Acquisitions

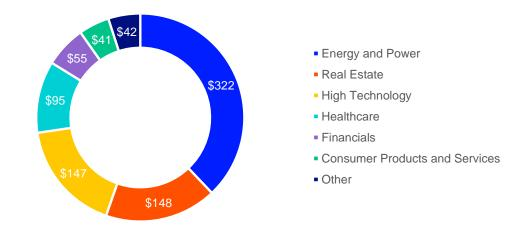


IRISH ANNOUNCED M&A VOLUMES, QUARTERLY (US\$ BIL)

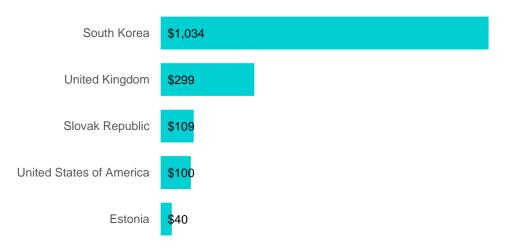
IRISH INBOUND M&A BY ACQUIROR ULTIMATE PARENT NATION, YTD (US\$ MIL)



IRISH TARGET M&A BY TARGET SECTOR, YTD (US\$ MIL)



IRISH OUTBOUND M&A BY TARGET NATION, YTD (US\$ MIL)



YTD TOP DEALS WITH ANY IRISH INVOLVEMENT

Value (US\$ mil)	Target Name	Target Nation	Target Macro Sector	Target Mid Sector	Acquiror	Deal Status Ran	
\$2,500.3	Novartis AG-Dry Eye Pharm Asst	Switzerland	Healthcare	Pharmaceuticals	Bausch + Lomb Ireland Ltd	Pending	6/30/2023
\$667.2	Eoflow Co Ltd	South Korea	Healthcare	Pharmaceuticals	Medtronic Korea Hldg Co Ltd	Intended	5/25/2023
\$536.7	Kerry Group-Sweets Portfolio	United States	Consumer Staples	Food and Beverage	IRCA SpA	Completed	1/11/2023
\$367.2	Eoflow Co Ltd	South Korea	Healthcare	Pharmaceuticals	Medtronic Korea Hldg Co Ltd	Pending	5/25/2023
\$322.0	Amarenco Solar Ltd	Ireland-Rep	Energy and Power	Power	Investor Group	Completed	3/15/2023
\$224.8	Glanbia Cheese Ltd	United Kingdom	Consumer Staples	Food and Beverage	Leprino Foods Co	Completed	3/1/2023
\$174.1	Link Fund Solutions Ltd-Fs Bus	United Kingdom	Financials	Asset Management	Waystone Mgmt Co (IE) Ltd	Pending	4/20/2023
\$109.2	Dyckerhoff GmbH-ready mix conc	Slovak Rep	Materials	Construction Materials	Crh Roofing & Materials Bv	Pending	6/20/2023
\$108.4	Undisclosed Rental Apartments	Ireland-Rep	Real Estate	Residential	Pontegadea Inversiones SL	Completed	3/30/2023
\$100.0	DiMeMa Inc	United States	High Technology	Software	Keywords Studios PLC	Completed	3/30/2023

REFINITIV[®] WORKSPACE INVESTMENT BANKERS

ACCESS TIMELY MARKET INTELLIGENCE

Through research reports, weekly investment banking scorecards, deals snapshots, and our industry-leading quarterly reviews.

REFINITIV

Search for **DEALINTEL** in Refinitiv Workspace

An LSEG Business

Ireland Mergers & Acquisitions Review: Contacts & Criteria

CONTACT US

AMERICAS: Matthew Toole +1 646 223 7212 matthew.toole@refinitiv.com

EMEA:

Lucille Jones +44 207 542 4372 lucille.jones@refinitiv.com

ASIA PACIFIC: Elaine Tan +632 459 1567 elaine.tan@refinitiv.com



M On-Demand

ABOUT REFINITIV

Refinitiv, an LSEG (London Stock Exchange Group) business, is one of the world's largest providers of financial markets data and infrastructure. With \$6.25 billion in revenue, over 40,000 customers and 400,000 end users across 190 countries, Refinitiv is powering participants across the global financial marketplace. We provide information, insights, and technology that enable customers to execute critical investing, trading and risk decisions with confidence. By combining a unique open platform with best-in-class data and expertise, we connect people to choice and opportunity – driving performance, innovation and growth for our customers and partners.

Now, as part of LSEG we are underpinned by the strength and stability of a more than 300-year-old organisation, broadening our capacity to positively impact the financial community —be it in trading and banking, investment, wealth, customer and third-party risk, and enterprise data solutions. For more information, go to <u>www.refinitiv.com</u>.

ABOUT DEALS INTELLIGENCE

Refinitiv Deals Intelligence, a part of LSEG's Data & Analytics division, brings up to the minute market intelligence to the deal making community and the financial media through a variety of research reports including Daily Deals Insight, weekly Investment Banking Scorecard, monthly Deals Snapshots and our industry-leading quarterly reviews highlighting trends in M&A and Capital Markets. For more insights, go to www.refinitiv.com/dealsintelligence

While Refinitiv has used reasonable endeavours to ensure that the information provided in this document is accurate and up to date as at the time of issue, neither Refinitiv nor its third-party content providers shall be liable for any errors, inaccuracies or delays in the information, nor for any actions taken in reliance thereon, nor does it endorse any views or opinions of any third party content provider. Refinitiv disclaims all warranties, express or implied, as to the accuracy or completeness of any of the content provided, or as to the fitness of the content for any purpose to the extent permitted by law. The content herein is not appropriate for the purposes of making a decision to carry out a transaction or trade and does not provide any form of advice (investment, tax, legal) amounting to investment advice, nor make any recommendations or solicitations regarding particular financial instruments, investments or products, including the buying or selling of securities. Refinitiv has not undertaken any liability or obligation relating to the purchase or sale of securities for or by any person in connection with this document.

League tables are based on Refinitiv's standard league table criteria.

© 2020 Refinitiv. All rights reserved.