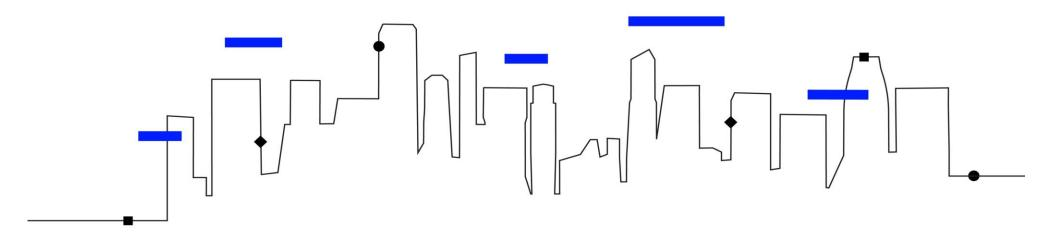
## **US Capital Markets Review**

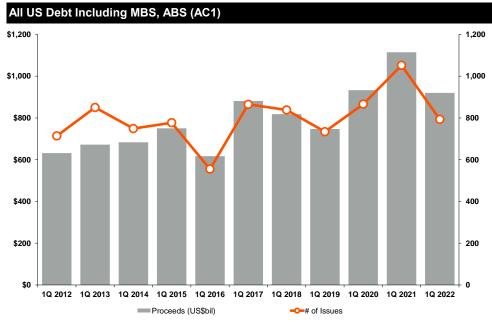
FIRST QUARTER 2022 | TRUSTEES



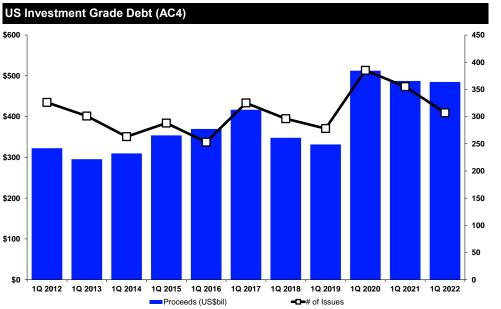


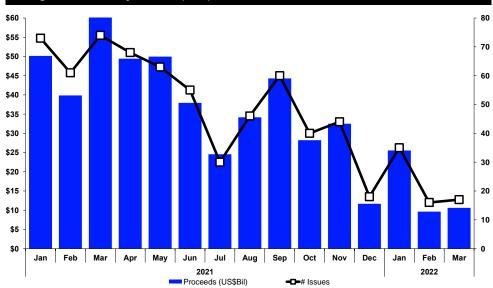
## **United States Insights**

First Quarter 2022 | US Capital Markets | Trustees









**US High Yield Monthly Volume (AC3)** 

REFINITIV -

# United States Rankings First Quarter 2022 | US Capital Markets | Trustees

	•		'																	
All US Debt including MBS,	ABS (AC1	) Yo	Y Change (\$)	-17% Qo	Q Change (\$)	23%	US High Yield (AC3)		Yo	Y Change (\$)	-66% Q	oQ Change (\$)	-34%	US Investment Grade (AC4)		YoY	Change (\$)	-1% Qo	Q Change (\$)	55%
		_	Proceeds	Market	Mkt.	# of		Rank	Rank	Proceeds	Market	Mkt.	# of		Rank		roceeds	Market	Mkt.	# of
Trustee	2022	2021	US\$mil	Share S	Sh. Chg	Deals	Trustee	2022	2021	US\$mil	Share	Sh. Chg	Deals	Trustee	2022	2021	US\$mil	Share S	h. Chg	Deals
Bank of New York Mellon Corp	1	1	161,298	17.5	-4.0	100	US Bancorp	1	1	12,090	17.9	-5.6	20	Bank of New York Mellon Corp	1	1	129,029	26.6	-9.7	67
US Bancorp	2	2	137,388	14.9	-0.4	160	Bank of New York Mellon Corp	2	2	10,941	16.2	2.8	13	US Bancorp	2	2	80,651	16.6	-1.5	64
Deutsche Bank	3	3	43,588	4.7	-0.6	28	Wilmington Trust NA	3	3	9,904	14.7	3.3	15	Deutsche Bank	3	3	27,350	5.6	-1.1	15
Wilmington Trust NA	4	4	30,770	3.3	-1.3	38	Deutsche Bank	4	5	4,722	7.0	-0.3	6	Computershare Trust Company NA	4	9	10,852	2.2	1.9	17
Computershare Trust Company NA	5	11	14,153	1.5	1.4	21	Computershare Trust Company NA	5	-	1,390	2.1	2.1	2	Wilmington Trust NA	5	5	6,923	1.4	-1.7	5
Citi	6	6	5,807	0.6	-0.6	8	Nordic Trustee Holding ASA	6	-	481	0.7	0.7	3	Regions Financial Corp	6	11	3,888	0.8	0.7	4
Regions Financial Corp	7	9	3,888	0.4	0.2	4								Truist Financial Corp	7	8	1,793	0.4	0.0	1
Truist Financial Corp	8	8	1,793	0.2	-0.1	1								Citi	8	6	944	0.2	-1.1	2
UMB Financial Corp	9	10	1,664	0.2	0.1	3								Securities Transfer Corp	9	-	500	0.1	0.1	1
Nordic Trustee Holding ASA	10	-	755	0.1	0.1	5								Nordic Trustee Holding ASA	10	-	274	0.1	0.1	2
Securities Transfer Corp	11	-	500	0.1	0.1	1														
Mizuho Financial Group	12	12	435	0.1	0.0	1														
Ankura Trust Co LLC	13	-	296	0.0	0.0	1														
Industry Total			920,154	100.0		703	Industry Total			67,494	100.0		103	Industry Total			484,737	100.0		307
industry rotal			320,134	100.0		793	industry rotal			07,434	100.0		103	industry rotal			404,737	100.0		307
US Asset-Backed Debt (AC5	5)	Yo	Y Change (\$)	18% Qo	Q Change (\$)	-35%	US Mortgage-Backed Debt (	AC6)	Yo	Y Change (\$)	33% Q	oQ Change (\$)	-24%	US Convertible Debt (AC7)		YoY	Change (\$)	-72% Qo	Q Change (\$)	-61%
			Proceeds	Market	Mkt.	# of				Proceeds	Market	Mkt.	# of				roceeds	Market	Mkt.	# of
Trustee		2021	US\$mil	Share S		Deals	Trustee	2022	2021	US\$mil	Share		Deals	Trustee		2021	US\$mil	Share S		Deals
US Bancorp	1	1	21,577	22.2	3.2	32 12	US Bancorp	1	1	18,955	23.5	6.2	38 7	US Bancorp	1	1	3,715 320	74.9	20.7	5 1
Bank of New York Mellon Corp Wilmington Trust NA	2	2	9,070 6,500	9.3 6.7	1.2 1.4	9	Wilmington Trust NA Citi	2	2	5,872 3,503	7.3 4.3	-3.4 -0.6	1	Wilmington Trust NA	2	3	320	6.5	1.8	1
Deutsche Bank	4				-0.3	6	Computershare Trust Company NA	4	4	570			4							
		3	5,743	5.9					-		0.7	0.7	1							
UMB Financial Corp Citi	5	-	1,664	1.7	1.7	3	Bank of New York Mellon Corp	5	5	284	0.4	-0.3	1							
Computershare Trust Company NA	6 7	6	1,360 1,342	1.4 1.4	-3.0 1.4	2														
Mizuho Financial Group	8	7	435	0.5	-0.1	1														

\*Indicates a Tie



### **United States Capital Markets Criteria**

First Quarter 2022 | US Capital Markets | Trustees

If you would like to participate in the submission process, receive quarterly press releases, or have questions about our full league table criteria please contact:

#### **AMERICAS**

Sam Boehle Tel: +1 646 599 7365 sam.boehle@lseq.com Database coverage includes all US public, Euro public and Rule 144a fee-eligible global debt transactions (including Global bonds, Euro/144a transactions, Yankee Bonds, Eurobonds, Foreign Bonds and preferred stock) as well as MBS, ABS & Taxable Munis.

All league tables are based on deal proceeds (total issue amount multiplied by the issue price) unless otherwise stated; and current data and previous year's data is as of 9:00am EST on May 11, 2022.

Full credit is given to each indenture trustee. Non-US dollar denominated transactions are converted to the US dollar equivalent at the time of announcement. Indenture Trustee on Preferred Stock transactions are excluded. Medium Term Note Programs are excluded but Medium Term Note takedowns are included. MTN taketowns from continuously offered retail programs are tracked but are not eligible for league table credit. All federal Credit Agency Deals are excluded. Excahnge offers are not eligible for league table credit.

Long-term league tables exclude deals with a minimum life of less than 1.5 years (or 18 months), except for Asian local currency denominated bonds and all securitized tranches, which require a minimum life of more than 360 days. Minimum life is defined as the difference between the settlement date and the earliest maturity date or first call/put option.

US marketplace league tables include US dollar denominated domestic, Yankee, Global and Euro/144a bond and preferred stock transactions. Global bond league tables include domestic, foreign, Global, Euromarket and Euro/144a bond and preferred stock transactions issued in any currency. League table volumes for Mitsubishi UFJ Financial Group and Morgan Stanley, included herein, reflect changes after the commencement of their jointly established securities firms in Japan: (1) Mitsubishi UFJ Morgan Stanley Securities and (2) Morgan Stanley MUFG Securities. Credit for the newly established joint ventures rolls up to Morgan Stanley. For Japanese involvement league tables Morgan Stanley will be represented as "Mitsubishi UFJ Morgan Stanley."

While Refinitiv has used reasonable endeavors to ensure that the information provided in this document is accurate and up to date as at the time of issue, neither Refinitiv nor its third party content providers shall be liable for any errors, inaccuracies or delays in the information, nor for any actions taken in reliance thereon, nor does it endorse any views or opinions of any third party content provider. Refinitiv disclaims all warranties, express or implied, as to the accuracy or completeness of any of the content provided, or as to the fitness of the content for any purpose to the extent permitted by law. The content herein is not appropriate for the purposes of making a decision to carry out a transaction or trade and does not provide any form of advice (investment, tax, legal) amounting to investment advice, nor make any recommendations or solicitations regarding particular financial instruments, investments or products, including the buying or selling of securities. Refinitiv has not undertaken any liability or obligation relating to the purchase or sale of securities for or by any person in connection with this document.

© 2022 Refinitiv. All rights reserved.

